VALUE PRO SERIES

Cyber Power

VP700E(I)LCD/VP1000E(I)LCD















The GreenPower UPS providing reliable battery backup and data line protection with high-speed transmission for home and office

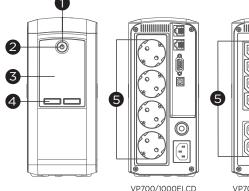
Ideal for home, office and back office applications, the Value Pro Series adopts line-interactive topology with Automatic Voltage Regulation (AVR) function to offer stabilized AC power output. The products provide multifunctional LCD readout to display clear power and battery conditions. The data line protection with high-speed transmission safeguards phones, network and communication equipment against surges/spikes as well as supply 1Gbps speed to transmit data. The products' power management software achieves real-time monitoring and configuration.

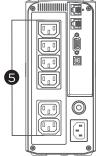
SERIES FEATURES

- Line-interactive UPS Topology
- Energy Saving Technology
- Generator Compatible
- Simulated Sine Wave Output
- Automatic Voltage Regulation (AVR)
- LCD Status Display

PRODUCT CALLOUTS

- 1. Power On Indicator
- 2 . Power On/Off Switch
- 3. LCD Display Panel
- 4 . Function Button(s)
- 5. Battery Backup & Surge Protected Outlets
- 6. Surge Protected Outlet(s)

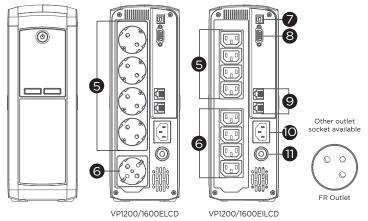




VP700/1000EILCD

Copyright © 2024 Cyber Power Systems, Inc. All rights reserved.

- High-Speed Ethernet Data Transmission
- USB Connectivity Port
- Surge and Spike Protection
- Serial Connectivity Port
- PowerPanel Management Software
- 7. USB Port
- 8. Serial Port
- 9. Communication Protection Ports RJ11/RJ45
- 10. AC Inlet
- 11. Input Circuit Breaker



VP700E(I)LCD/VP1000E(I)LCD VP1200E(I)LCD/VP1600E(I)LCD

TECHNICAL SPECIFICATIONS

Model Name	VP700E(I)LCD	VP1000E(I)LCD	VP1200E(I)LCD	VP1600E(I)LCD
General				
UPS Topology	Line-interactive			
Energy Saving Technology	GreenPower UPS™ Bypass Technology			
Input				
Nominal Input Voltage (Vac)		230 ±	: 10%	
Input Voltage Range (Vac)	167 - 295			
Input Frequency (Hz)		50 ± 5,	60 ± 5	
Rated Input Current (A)	3.04	4.35	5.2	6.96
nput Connector Type		IEC		
Output				
Capacity (VA)	700	1000	1200	1600
Capacity (Watts)	390	550	720	960
On Battery Waveform	Simulated Sine Wave			
On Battery Voltage(s) (Vac)	230 ± 10%			
On Battery Frequency (Hz)	50 ± 1%, 60 ± 1%			
Automatic Voltage Regulation (AVR)	Single Boost, Single Buck			
Dverload Protection	Circuit Breaker			
Outlet(s) - Total	4 [Schuko/FR] or 6 [IEC] 5 [Schuko/FR] or 8 [IEC]			R] or 8 [IEC]
Dutlet Type	Schuko x 4 or FR x 4 or IEC C13 x 6 Schuko x 5 or FR x			
Outlet(s) - Battery & Surge Protected	4 [Schuko/FR] or 6 [IEC]		4 [Schuko/FR] or 4 [IEC]	
Outlet(s) - Surge-Only Protected	-		1 [Schuko/FR] or 4 [IEC]	
Typical Transfer Time (ms)	4			
Battery		-		
Runtime at Half Load (min)	10	9	12	11
Runtime at Full Load (min)			4	2
ypical Recharge Time (Hours)	8			
Jser-replaceable	Yes - Qualified Personnel Only			
Battery Type	Sealed Lead-acid			
Surge Protection & Filtering				
Surge Suppression (Joules)		45	50	
EMI/RFI Filtration	Yes			
Phone/Network Protection RJ11/RJ45 (Combo)	1-in, 1-out			
Management & Communications			out	
_CD Panel		Ye	20	
.ED Indicators	Power On			
HD Compliant USB Port(s)	1			
Serial Port	R\$232			
Audible Alarms	RS232 Battery Mode, Low Battery, Overload, UPS Fault			
Power Management Software	PowerPanel Personal (Recommended)			
Physical				
Form Factor		Tov	ver	
Physical Size - UPS Module		100		
Dimensions (WxHxD) (mm.)	100 x 227 x 260 100 x 281 x 355			
Weight (kg.)	5.14 6.23		9.62 10.42	
Environmental	5.14	0.23	5.62	10.42
Operating Temperature (°C)		0	40	
Operating Relative Humidity (Non-condensing) (%)	0 - 40 0 - 90			
Online Thermal Dissipation (BTU/hr)	9.5 23.9 74 68			
Certifications	ə.ə	23.9	/4	00
Certifications*				
	CE, EAC Yes			
RoHS		Ye	*>	

*Certifications may vary according to different regions. Visit www.cyberpower.com for more information. #All specifications are subject to change without notice.

CyberPower and the CyberPower logo are trademarks of Cyber Power Systems, Inc., and/or affiliates, which are registered in many countries and regions. All other trademarks are the property of their respective owners.

