

AVAWARDS 2017 MANUFACTURER OF THE YEAR

BT8310XL

HEAVY DUTY POP-OUT FLAT SCREEN WALL MOUNT

Designed to mount extra-large screens, the heavy duty BT8310XL is capable of mounting screens up to 125kg in both landscape and portrait orientations. With reinforced scissor arms, this wall mount is ideal for mounting the largest sized screens and features an easy to use pop-out function and 8-point micro-adjustment, making installation and alignment into a recessed wall both quick and simple. Access to the rear or sides of the screen for maintenance or cabling is possible through the pop-out feature, with an additional locking kit accessory available (separately) to prevent unauthorised access if required.

	•	
SPECIFICATION		
Recommended screen size		42" - 120"
Min/ Max Load		70kg to 125kg
VESA® compatibility (as standard)		200 x 100 to 400 x 400
VESA® compatibility (with adaptors)		up to 600 x 400
Flat to wall depth	101mm* (+/-	7mm with micro-adjustment)
Popped out depth	293mm* (+/	7-7mm with micro-adjustment)
Colour		Black

FEATURES

- Perfect solution for mounting large heavy duty screens into a recessed wall
- Suitable for landscape or portrait screen mounting
- Push to open / push to close system provides quick and easy service access
- Tool-less micro-adjustments at 8 points for seamless display alignment
- Suitable for both wall or pole mounting
- Integrated cable management
- Locking kit (BT8310-LK) to prevent accidental pop-out of mount is also available (separately)
- Safety screws help prevent unauthorised removal of screens
- Includes interface adaptor arms as standard (pictured below) for use with screens with VESA 600 x 400 fixings (larger interface adaptor ams are available, contact us for more information)
- All mounting hardware included



Side arms are reinforced to hold heavy loads up to 125kg



Push to open / push to close system provides quick and easy service access



Tool-less micro-adjustment at 8 points for seamless display alignment



*Please note using the included Interface Adaptor Arms to mount VESA 600 x 400 screens will increase the total depth of the product by 6mm, for a total depth of 107mm, or 299mm whilst popped out (+/-7mm











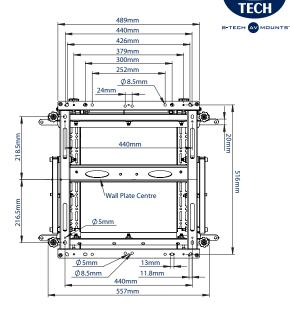




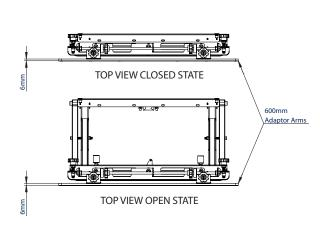
Optional Interface Adaptors for VESA 600 x 400 fixings included as standard

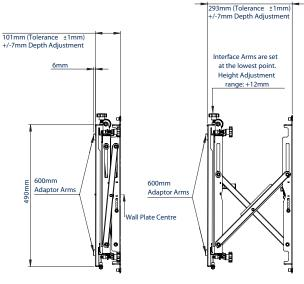






REAR VIEW





SIDE VIEW CLOSED STATE

SIDE VIEW OPEN STATE

PACKING INFORMATION

*Total depth increased to 107mm (+/-7mm micro-adjustment) when using VESA 600 x 400 adaptors **Total depth increased to **299mm** (+/-7mm micro-adjustment) when using VESA 600 x 400 adaptors

COLOUR:	ORDER REF:	EAN CODE:	MASTER CARTON QTY:	INNER CARTON QTY:	MASTER CARTON WEIGHT:	MASTER CARTON CUBE
Black	BT8310XL/B	5019318071300	1	0	16kg	0.054cbm

RELATED PRODUCTS



Heavy Duty Flat Screen Wall Mount for screens up to 200kg



System X Portrait Signage Mount for screens up to 70kg



Pop-Out Video Wall Mount for screens up to 70kg



Pop-Out Flat Screen Wall Mount with Micro-Adjustment for screens up to 42"

SS-V1-BT8310XL-20022019