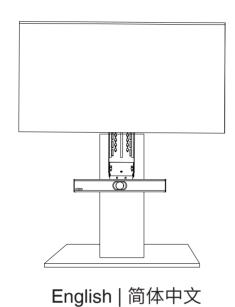
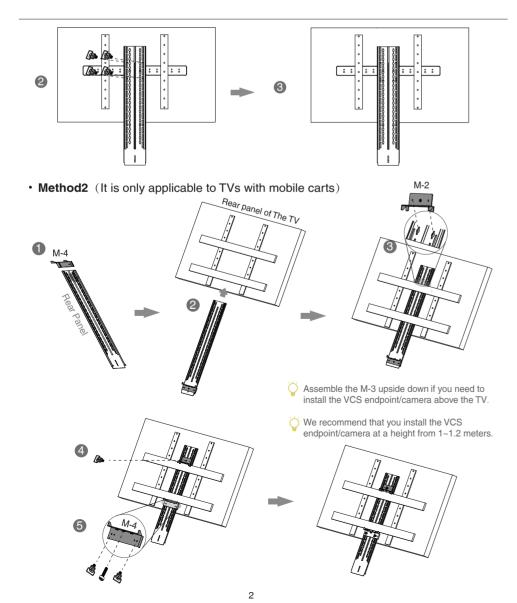
Yealink

VCS-TV Mount2



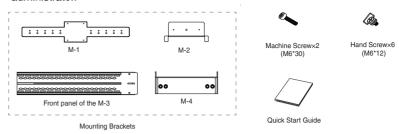
Quick Start Guide V1.0(EN,CN)

www.yealink.com



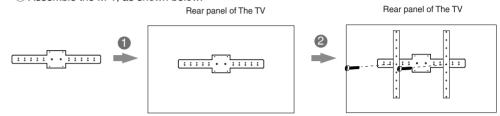
Package Contents

The following items are included in your package. If you find anything missing, contact your system administrator.

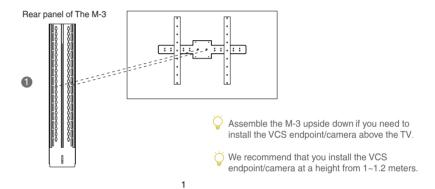


Assembling the TV Mount2

- Method1
- 1) Assemble the M-1, as shown below:

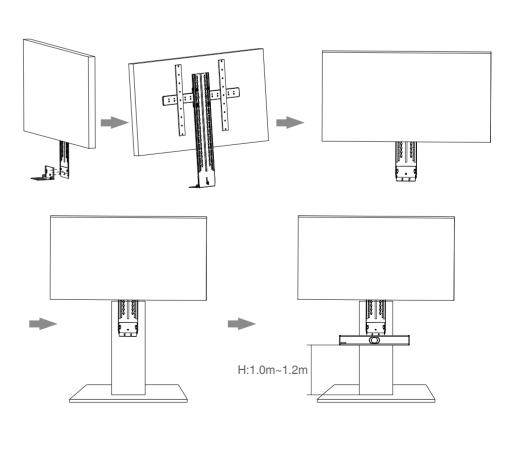


2 Assemble the M-3, as shown below:



Installing the MeetingEye 600/MeetingEye 400/UVC40/MeetingBar A20/MeetingBar A30

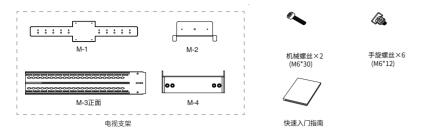
You can hang up MeetingEye 600/ MeetingEye 400/UVC40/MeetingBar A20/MeetingBar A30 on the TV mount with the same method. Following is an example of installing MeetingEye 400.



3

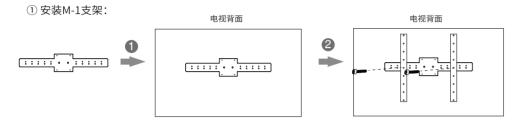
包装清单

包装箱包含以下配件。如果发现遗失任何配件,请联系你的系统管理员。

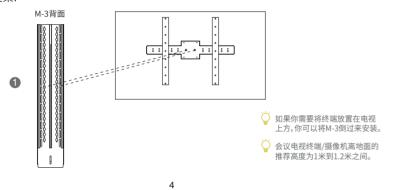


安装电视支架2

・方法1

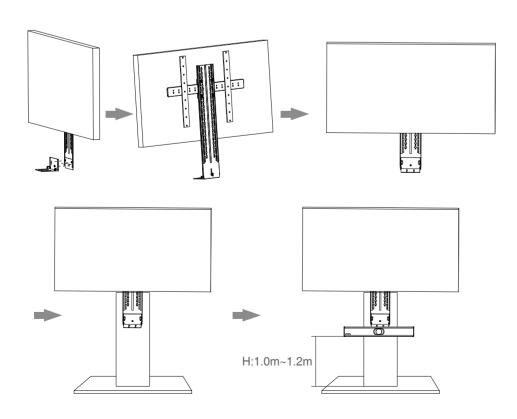


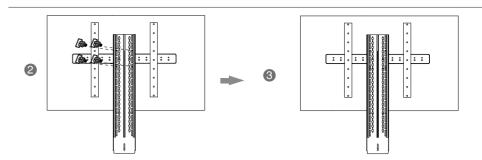
② 安装M-3支架:

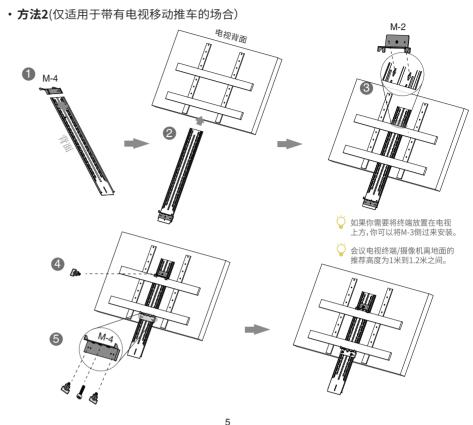


安装MeetingEye 600/MeetingEye 400/UVC40/MeetingBar A20/Meeting Bar A30

Meeting Eye 600/MeetingEye 400/UVC40/MeetingBar A20/MeetingBar A30可以相同方式挂在电视挂架 上,以下是安装MeetingEye 400的示例:







Regulatory Notices

Operating Ambient Temperatures

Operating temperature: +32 to 104°F (0 to 40°C)

Relative humidity: 5% to 90%, noncondensing

Storage temperature: -22 to +160°F (-30 to +70°C)

Storage temperature: 22 to +160°F (-30 to +70°C)
Warranty
Our product warranty is limited only to the unit itself, when used normal
in accordance with the operating instructions and the system environme.
We are not liable for damage or loss resulting from the use of this produc
or for any claim from a third party. We are not liable for problems with
Yealink device arising from the use of this product, we are not liable for
financial damages, lost profilis, claims from third parties, etc., arising fro
the use of this product.

Explanation of the symbols

It is the DC voltage symbol.

Legal rights of others should be respected as well.

Environmental Requirements

Place the device at a well-ventilated place. Do not expose the device under direct surface.

Neep the device dry, and free of dusts.

Do not place the device or or near any inflammable or fire-vulnerable object, such as rubber-made materials.

Reep the device away from any heat source or bare fire, such as a candle or an electric heater.

Operating Requirements

Do not let a child operate the device without quidance.

Do not let a child operate the device without guidance.
 Do not let a child play with the device or any accessory in case of accidental swallowing.
 Please use the accessories provided or authorized by the manufacturer.

Please use the accessories provided or aumorized by an instrustation ordry.
The power supply of the device shall meet the requirements of the involtage of the device. Please use the provided surge protection power socket only.
Before plugging or unplugging any cable, make sure that your hands are completely dry.
Do not spill fliquid of any kind on the product or use the equipment near water, for example, near a bathitub, washbowl, kitchen sink, wet basement or near a swimming poor.
During a thunderstorm, stop using the device and disconnect it from the power supply. Unplug the power plug and the Asymmetric Digital Subscriber Line (ADSL) twisted pair (the radio frequency cable) to avoid lightning strike.

Keep the power plug clean and dry.
Troubleshooting
The unit cannot supply power to Yealink device.
There is a bad connection with the bug.
1. Clean the plug with a dry cloth.
2. Connect it to another wall outlet.
The usage environment is out of operating temperature range.
1. Use in the operating temperature range.
The cable between the unit and the Yealink device is connected incorrectly.
1. Connect the cable correctly.
You cannot connect the cable properly.
You cannot connect drawong Yealink device.
Some dust, etc., may be in the port.
1. Clean the port.
Clean the port.
Contact your dealer or authorized service facility for any further questions.
FCC Statement

Comaci your oceans or eautoness.

FCC Statement This device complies with part 15 of the FCC Rules. Operation is subject to the following.

Who conditions:

(1) this device may not cause harmful interference, and (2) this device must accept any interference received, including interference that may

fonctionnement.NMH:3(9):
Contact Information
YEALINK NETWORK TECHNOLOGY CO.LTD.
309, 3d Floor, No.16, Yun Ding North Road, Hull District, Xiamen City, Fujian, P.R.C
YEALINK (EUROPE) NETWORK TECHNOLOGY B.V.
Strawinskylan 3127, Arium Building at Moor, 1072X Amsterdam, The Netherlands
YEALINK (USA) NETWORK TECHNOLOGY CO., LTD
309 Fleathines Grain Suize 2006, Floor, Allarma, QA. 30030, USA

About Yealink

About Yealink is a global leading provider of enterprise communication and collaboration solutions, offering video conferencing service to worldwide enterprises. Focusing on research and development, Yealink also insists on innovation and creation. With the outstanding technical patents of cloud computing, audio, video and image processing technology, Yealink has built up a panoramic collaboration solution of audio and video conferencing by merging its cloud services with a series of endpoints products. As one of the best providers in more than 140 countries and regions including the US, the UK and Australia, Yealink ranks No.1 in the global market share of SIP phones shipments.

Technical Support

Visit Yealink WIKI (http://support.yealink.com/) for the latest firmware, guides, FAQ, Product documents, and more. For better service we sincerely recommend you to use Yealink Ticketing system (https://ticket.yealink.com) to submit all your technical issues.



YEALINK(XIAMEN) NETWORK TECHNOLOGY CO.,LTD. Web: www.yealink.com Copyright@2020 YEALINK(XIAMEN) NETWORK TECHNOLOGY CO.,LTD.All rights reserved.